



Jan Hak, President

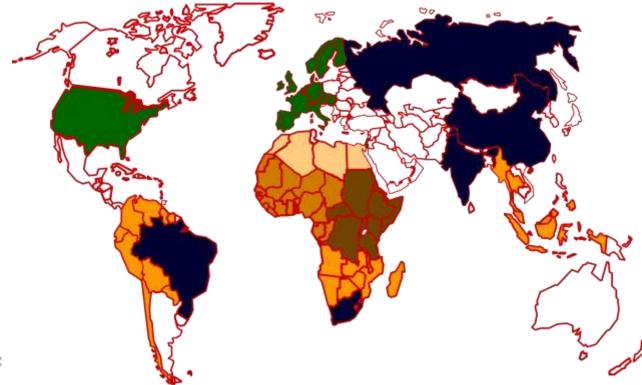
President GMV / FME, CEO QuaTerNes Vice President, Head Emerging Markets MetropolitanFood Security

Agri, Dairy & Food Processing Seminar - Gujarat State, 12 January 2013





NAFTC worldwide supported by GMV and MFS



Markets:



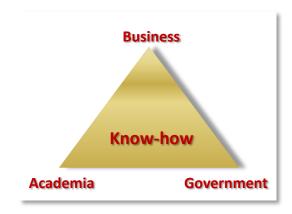
Emerging: Brazil, Russia, India, China, Southern Africa Frontier: Northern, Eastern, Western Africa, South East Asia, South America Innovative: Western Europe, USA, Israel

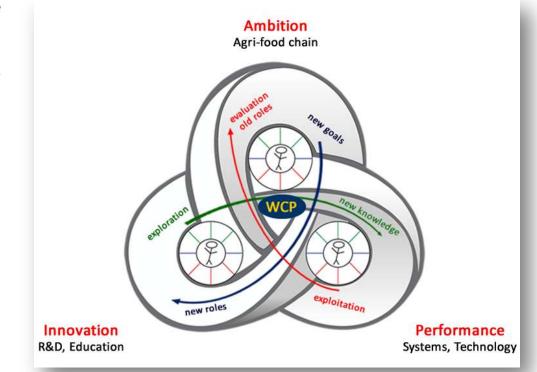




What we do:

- Supporting and facilitating sustainable developments in agriculture and food
- Supporting our members and partners world wide
- Cooperation in Dutch Golden Triangle









How we do what we do:

- Create sustainable entities with partners
- Support market oriented agri-food chains
- Improve values for stakeholders
- Partner in think-tanks and platforms:
 - ✓ GMV FME
 - ✓ Metropolitan Food Security (MFS)

















Dutch Association of Manufacturers of Food Processing, Packaging and Bio-Based Systems

Facilitating food: Fruits, vegetables, feed, meat, fish, dairy and bio-based products

Member of:

- FPME (Food Processing Machinery Europe)
- Europama (European Committee of the National Associations of Packaging Machinery Manufacturers)
- Copama (International Confederation of Packaging Machinery Associations)











The Netherlands: 'High Tech in Agriculture, Food, Horticulture and Water'

World leading Technology Companies

Turn-over 2012: EUR 11,4 billion in high tech systems, 42% outside the EU (80% poultry, 70% cheese and > 50% potato processing systems)







The Netherlands: 'Food Valley'

World leading Food Companies

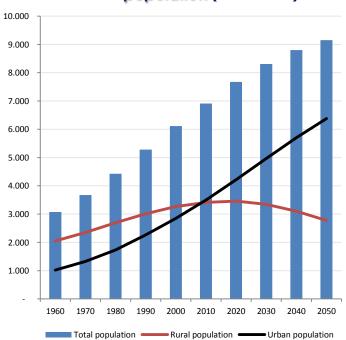
Turnover 2011: EUR 70 billion in agri-food products; Staff 2011: 10% of labour force is dedicated to the Agro & Food Section (2nd Largest world exporter)





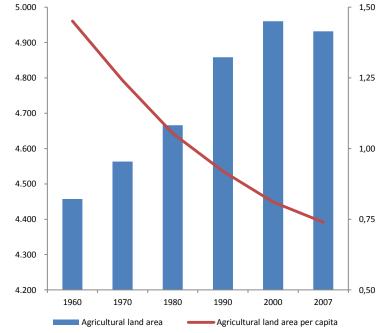


More people, Less land



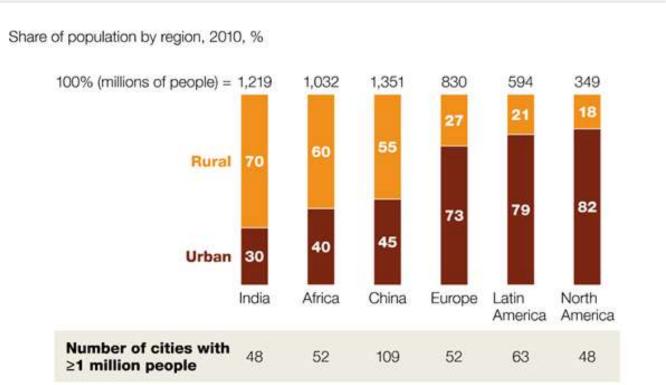
Global population (in millions)

Agricultural land (1,000 ha)



Source: FAO Stat, Rabobank

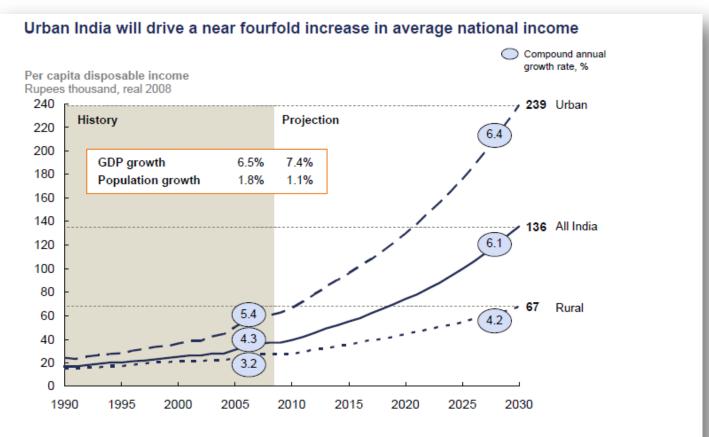




Source: United Nations; McKinsey Global Institute analysis








SOURCE: India Urbanization Econometric Model; McKinsey Global Institute analysis





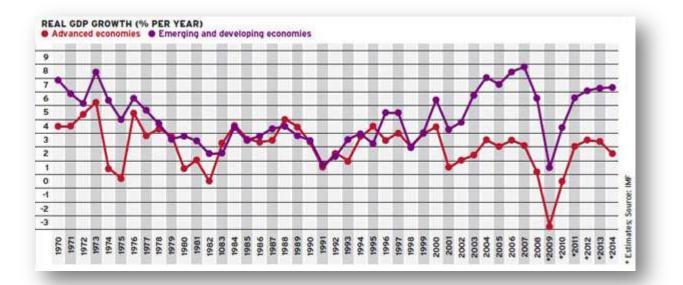
Five states are likely to be more than 50 percent urbanized Urban Urban Urbanization rate, 2008 population population Urbanization rate, 2030 %, total population Million %, total population Million Tamil Nadu 53 35.4 67 53.4 Gujarat 25.2 66 48.0 44 Maharashtra 44 47.9 58 78.1 Karnataka 21.6 37 57 39.6 Punjab 36 10.0 52 19.0 7.5 Haryana 31 45 15.2 29 25.8 West Bengal 40 41.5 28 9.7 Kerala 41 15.8 23.4 45.5 Andhra Pradesh 28 46 Madhya Pradesh 25 17.2 32 29.9 Jharkhand 25 7.6 31 12.0 Rajasthan 24 15.5 33 29.5 Chhattisgarh 24 5.8 11.7 40 Uttar Pradesh 21 39.2 26 68.9 Orissa 18 7.0 24 11.0 Himachal Pradesh 0.8 1.8 20 12 Bihar •9 8.9 17 21.3

SOURCE: India Urbanization Econometric Model; McKinsey Global Institute analysis







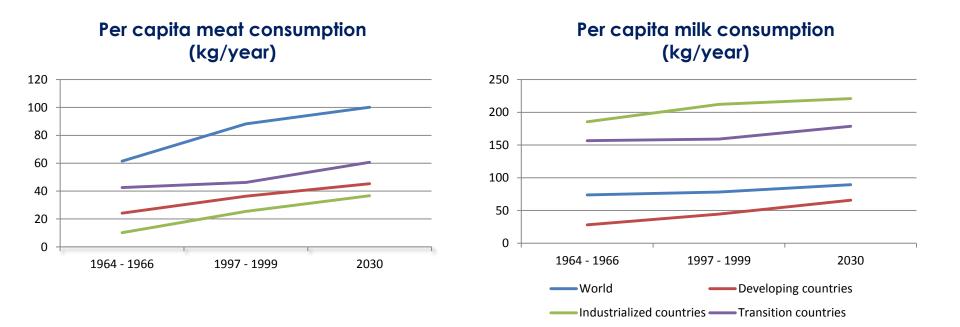


World GDP growth % change on previous year						
	2010	2011	2012	2013	2014	2015
World GDP	4.6	3.7	3.4	4.5	4.7	4.5
US EU-27 Japan	3.0 1.8 4.1	1.7 1.6 -0.5	2.4 0.0 1.7	2.6 1.3 3.3	3.0 1.9 2.4	3.1 2.5 1.5
Emerging Markets Asia Pacific China India	7.1 6.9 10.4 8.7	6.0 4.0 9.0 7.1	5.3 4.7 8.1 6.8	6.5 6.2 9.1 9.5	6.5 5.7 8.8 9.2	6.1 5.2 8.3 8.6





Changing Consumption



Source: World Health Organization





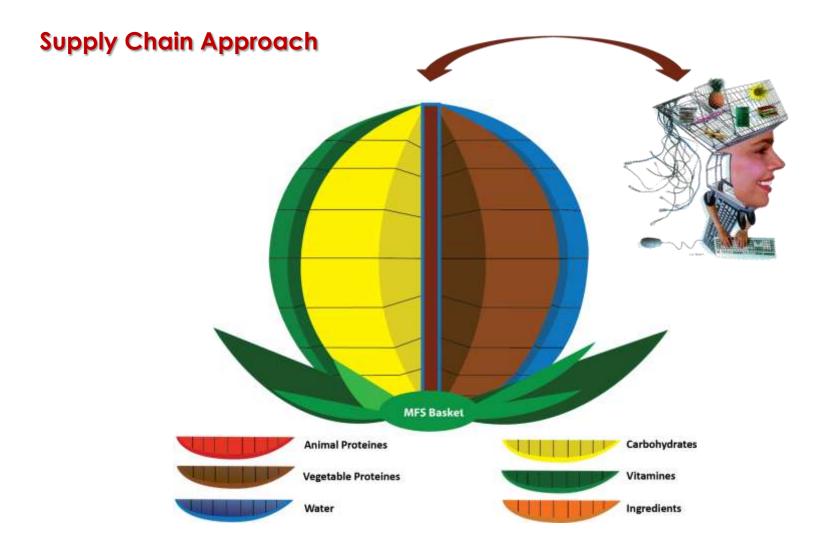
Function of Food

- WHAT Calories \rightarrow "experience" \rightarrow nutrition & health, variety
- WHEN Regular → grazing and snacking
 - WHERE In-home → out-of-home
- WITH WHOM Social → individual
- HOW PREPARED From scratch → ready-to-eat, heat and eat



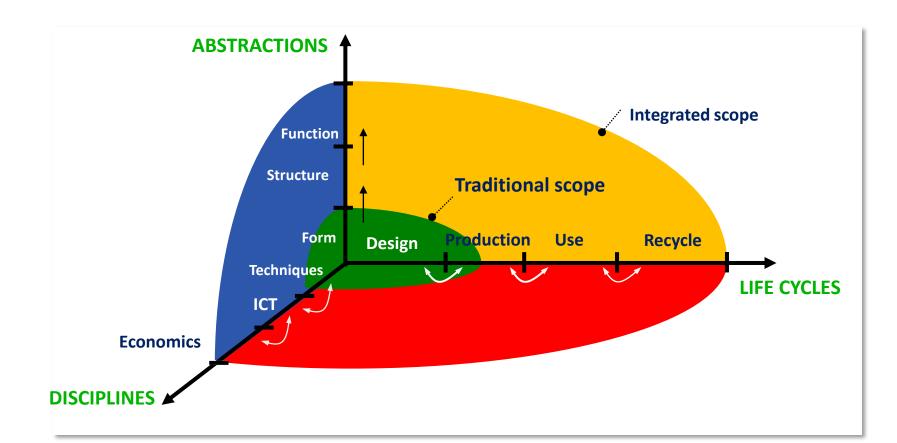






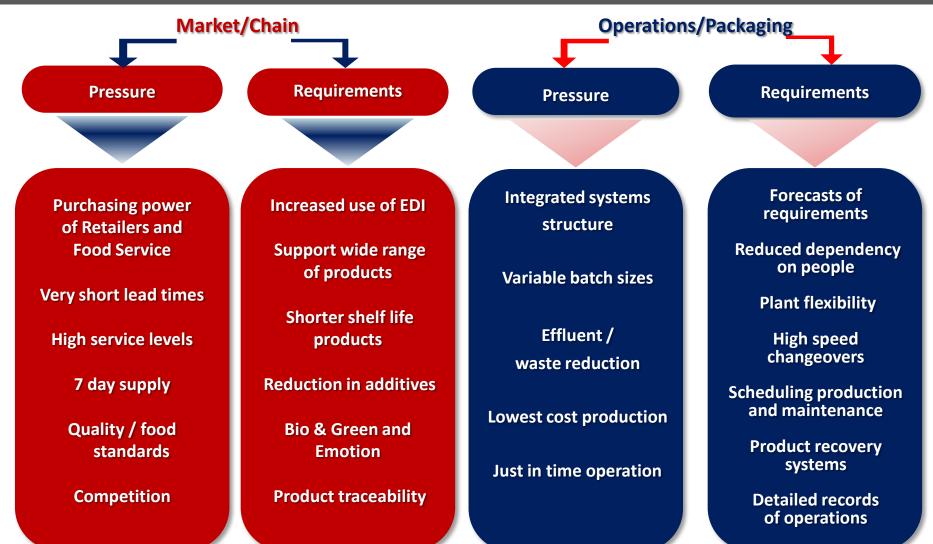


Integrated Approach of product and process development











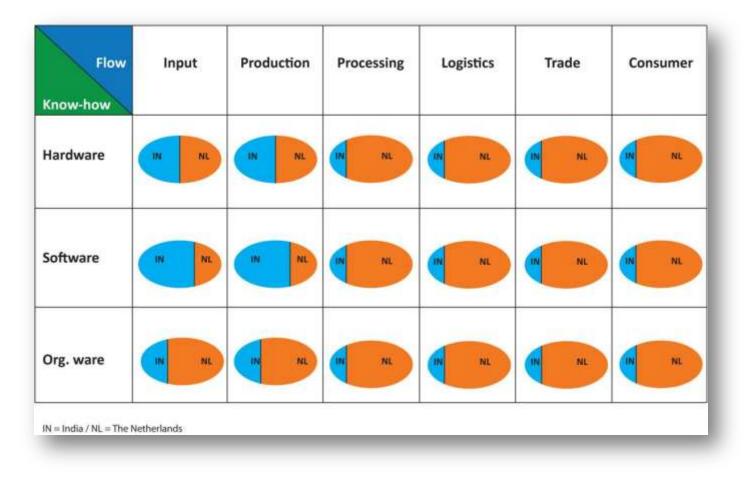


Hardware	Orgware	Software		
Contextual relationships	Implementation and operation	Knowledge management		
Infrastructure	Business planning	R&D		
Demo facilities	Investment in infrastructure	Team development		
Trade facilities	Types of consortia	Management of emotions		
Production facilities	Stakeholder network	Communicatie		
Processing facilities	External relations	Marketing		
Industrial ecology	Policy and Politics	Branding		
Energy management	Procedures and protocols	Quality management		
Landscape and nature	Licences and approval	HRM		
Routing	Supply chain management	Education		
Design	Project management	Capacity building		
What can be held	What can be organised	What can be thought and felt		





Strength – Weakness Matrix







Metropolitan Food Security

Challenges:

- Water, genetics and primary sector development ("2x more, with 2x less")
- Hi-tech systems, remote sensing crop management
- Post harvest handling, processing and logistics
- Integrated solutions for food security in rapidly growing urban areas





Metropolitan Food Security

Centers of Excellence:

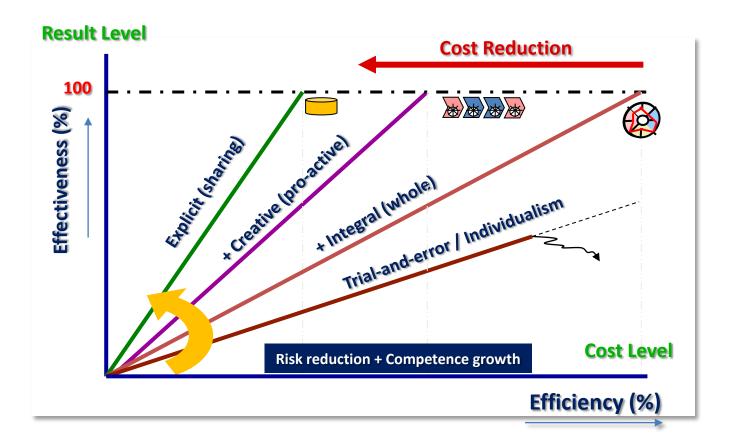
- Private entrepreneurship:
- Own experience:
- Lead:
- Trust:
- Concern:

- Key to development and food security
- Learning, building a sustainable knowledge base
- **Private sector**
- **Power of Entrepreneurs**
- Impact on small holders





Result Orientation







MoU: NAFTC Netherlands and Metropolitan Food Security



With: Government Gujarat State Supported by: MFS and GMV/FME







Thank you!

More information:

www.naftc-india.com www.metropolitanfoodsecurity.nl www.gmv-fme.nl